Technical Specifications

Symmetra PX 10–40 kW 208 V





American Power Conversion Legal Disclaimer

The information presented in this manual is not warranted by the American Power Conversion Corporation to be authoriative, error free, or complete. This publication is not meant to be a substitute for detailed operational and site specific development plan. Therefore, American Power Conversion Corporation assumes no liability for damages, violations of codes, improper installation, system failures, or any other problems that could arise based on the use of this Publication.

The information contained in this Publication is provided as is and has been prepared solely for the purpose of evaluating data center design and construction. This Publication has been compiled in good faith by American Power Conversion Corporation. However, no presentation is made or warranty, either express or implied, as to the completeness or accuracy of the information this Publication contains.

NO EVENT SHALL AMERICAN POWER CONVERSION CORPORATION BE LIABLE FOR ANY DIRECT, INDIRECT, CONSEQUENTIAL, PUNITIVE, SPECIAL, OR INCIDENTAL DAMAGES (INCLUDING, WITHOUT LIMITATION, DAMAGES FOR LOSS OF BUSINESS, CONTRACT, REVENUE, DATA, INFORMATION, OR BUSINESS INTERRUPTION) RESULTING FROM, ARISING OUT, OR IN CONNECTION WITH THE USE OF, OR INABILITY TO USE THIS PUBLICATION OR THE CONTENT, EVEN IF AMERICAN POWER CONVERSION CORPORATION HAS BEEN EXPRESSLY ADVISED OF THE POSSIBILITY OF SUCH DAMAGES. AMERICAN POWER CONVERSION CORPORATION RESERVES THE RIGHT TO MAKE CHANGES OR UPDATES WITH RESPECT TO OR IN THE CONTENT OF THE PUBLICATION OR THE FORMAT THEREOF AT ANY TIME WITHOUT NOTICE.

Copyright, intellectual, and all other proprietary rights in the content (including but not limited to software, audio, video, text, and photographs) rests with American Power Conversion Corporation or its licensors. All rights in the content not expressly granted herein are reserved. No rights of any kind are licensed or assigned or shall otherwise pass to persons accessing this information.

This Publication shall not be for resale in whole or in part.

Table of Contents

Technical Data	1
Model List	1
Efficiency	1
Efficiency Curves	
Batteries	2
Efficiency DC to AC	
Battery Run-Times APC Solutions	
Battery Discharge Current	
End of Discharge Voltage	
Battery Gassing Rates	
Battery Material Safety Data Sheet	
Emergency Power Off	6
Compliance	6
Facility Planning	7
AC Input Specifications	7
AC Bypass Input Specifications	7
AC Output Specifications	7
Battery Specifications	8
Recommended Cable Sizes	
Overcurrent Protective Devices in Single Systems	9
Physical	10
Weights and dimensions	
Shipping Weights and dimensions	10
Environmental	10
Heat Dissipation	
Drawings	11
Symmetra PX 40 kW UPS with ISX PDU	12
Options	13
Hardware Options	12
Battery Systems	
Symmetra Accessories	
UPS Network Management Cards	
C. C. Hothork management and a	2

Symmetra Power Module	13
Configurable Power Distribution	13
Maintenance Bypass Panel	13
Configuration Options	14
APC by Schneider Electric Limited Factory Warranty	15
Three Phase Power Products or Cooling Solutions One-Year Factory Warranty	15
Terms of Warranty	15
Non-transferable Warranty	15
Assignment of Warranties	15
Drawings, Descriptions	15
Exclusions	15
Warranty Claims	16

Technical Data

Model List

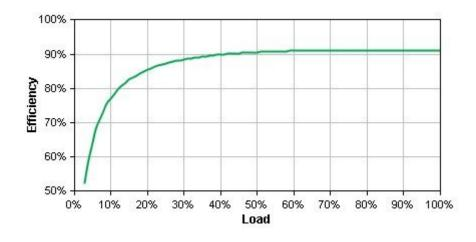
- Symmetra PX 10 kW Scalable to 40 kW N+1, 208 V
- Symmetra PX 20 kW Scalable to 40 kW N+1, 208 V
- Symmetra PX 30 kW Scalable to 40 kW N+1, 208 V
- Symmetra PX 40 kW Scalable to 40 kW N+1, 208 V

Efficiency

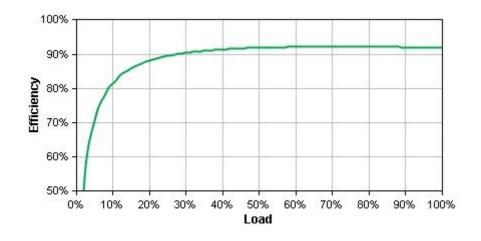
System	25% load	50% load	75% load	100% load
Symmetra PX 10 kW	87.3	90.6	91.2	91.1
Symmetra PX 20 kW	89.5	91.9	92.2	92.0
Symmetra PX 30 kW	90.4	92.4	92.6	92.3
Symmetra PX 40 kW	90.8	92.7	92.7	92.4

Efficiency Curves

Symmetra PX 10 kW Scalable to 40 kW

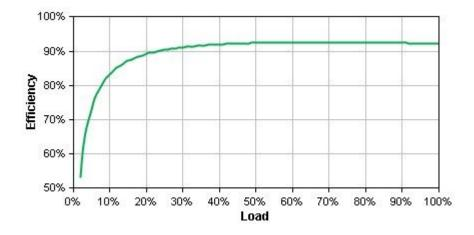


Symmetra PX 20 kW Scalable to 40 kW

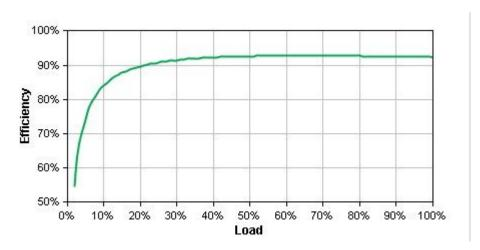


1

Symmetra PX 30 kW Scalable to 40 kW



Symmetra PX 40 kW Scalable to 40 kW



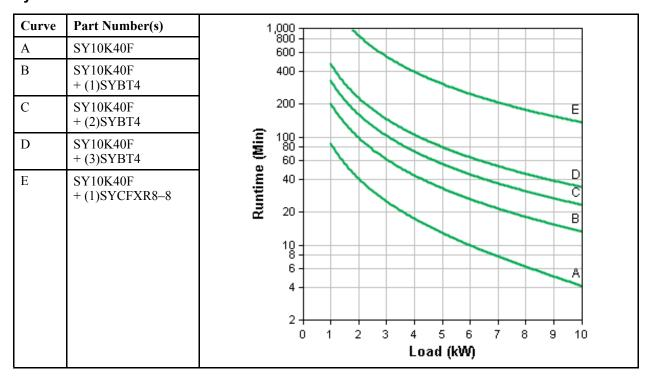
Batteries

Efficiency DC to AC

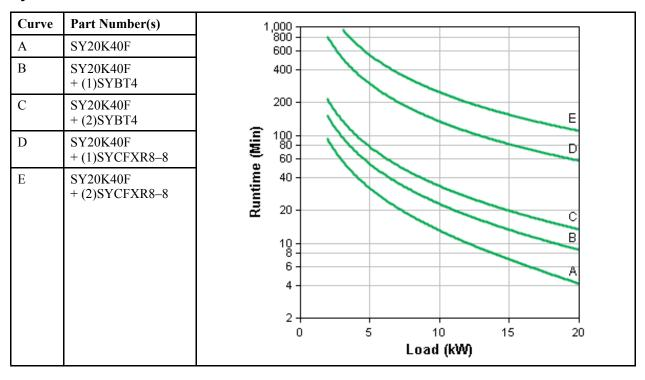
	Symmetra PX 10 kW Scalable to 40 kW	Symmetra PX 20 kW Scalable to 40 kW	Symmetra PX 30 kW Scalable to 40 kW	Symmetra PX 40 kW
Efficiency at nominal battery voltage (%)	89%	89%	89%	89%

Battery Run-Times APC Solutions

Symmetra PX 10 kW Scalable to 40 kW



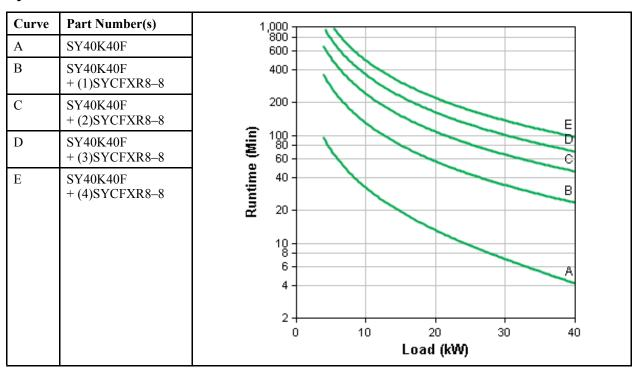
Symmetra PX 20 kW Scalable to 40 kW



Symmetra PX 30 kW Scalable to 40 kW

Curve	Part Number(s)	1,000
A	SY30K40F	600
В	SY30K40F + (1)SYBT4	400
С	SY30K40F + (1)SYCFXR8-8	200 E
D	SY30K40F + (2)SYCFXR8-8	(Mi) 100 D
E	SY30K40F + (3)SYCFXR8-8	Windian 100

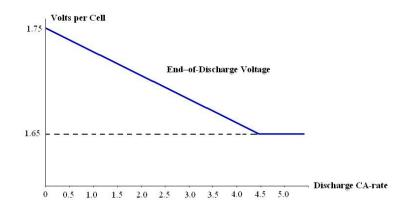
Symmetra PX 40 kW



Battery Discharge Current

	Symmetra PX 40 kW
Ibat @ Vbat nominal, 100% load	114.5
Ibat @ Vbat min, 100% load	139.1

End of Discharge Voltage



Battery Gassing Rates



Note: We recommend that room ventilation is based on maximum values.

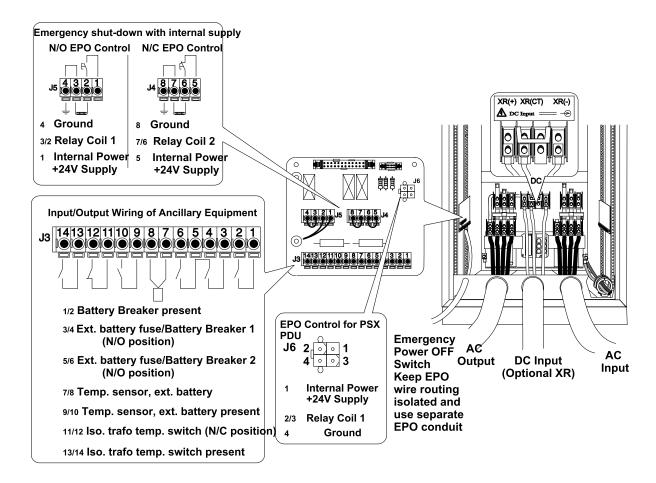
Gassing rate cc/hr (ml/hr) per battery string/row of 4 batteries		
Typical Maximum		
24	48	

Battery Material Safety Data Sheet



Note: For Material Safety Data Sheet (MSDS), go to "http://nam-en.apc.com/app/answers/detail/a_id/564/kw/msds".

Emergency Power Off



Compliance

- FCC Part 15 Class A
- UL 1778
- cUL Listed

Facility Planning

AC Input Specifications



Note: All current values are based on a 40 kW maximum configuration.

	40 kW System	
Connection type	3PH + N + G	
Input voltage (V)	3–Phase 208 V (166 V - 240 V)	
Input frequency (Hz)	40–70	
THDI	< 6% at full load	
Nominal input current (A)	123	
Maximum input current – continuous, at minimum mains voltage (A)	154	
Input current protection (external to UPS, not supplied) ¹	175	
Maximum Short Circuit Withstand (kA)	30	
¹ Input: 175 Amp. 3-Pole AC circuit breaker with 30 kAIC.		



Note: If your installation does not include an Isolation Transformer and a MBP (optional equipment), use a 175 Amp Class "J" current limiting fuse on each input phase.

AC Bypass Input Specifications

	40 kW System
Connection type	3PH + N + G
Input frequency (Hz)	40 – 70
Nominal input current (A)	111

AC Output Specifications

Output voltage	208 V
Connection type	3PH + N + G
Overload capacity	150% for 30 seconds (normal operation) 150% for 30 seconds (battery operation) 125% continuous (bypass operation) 1000% for 500 ms (bypass operation)
Nominal output current (A)	111
Maximum output current (in bypass only at 125% overload, per phase) (A)	139
Neutral output current with 100% switch mode load (A) ¹	192
Output current protection – external to UPS, not supplied (A) ²	150

Output frequency (on line, in bypass) ³	Synchronized to input over the range 57 Hz – 63 Hz
Output frequency (on battery) (Hz)	50/60
Slew rate (Hz/s)	Programmable to 0.25, 0.5, 1, 2, 4, and 6
THDU	< 2% linear < 5% non-linear

¹ Neutral output wires: rate for 173% of output phase current if feeding all Switch Mode Power Supply loads without power factor correction.

Battery Specifications

Туре	VRLA	
Nominal voltage (VDC)	+/- 192 (96 cells at 2 V)	
Float voltage (VDC)	+/- 219 (96 cells at 2 .28 V) ¹	
End of discharge voltage at full load (VDC)	+/- 158 (96 cells at 1.65 V)	
Maximum charging power 4 kW (5 kW if redundant Power Module is present) may drop to lower vales at low AC Mains.		
Typical recharge time (to 80% of capacity)	3.5 hours	
¹ Float voltage is temperature compensated. It is decreased 320 mV per °C for temperatures higher than 20°C		

Recommended Cable Sizes



Caution: All wiring must comply with all national and/or local electrical code.



Note: The recommended cable sizes are based in an environment with an ambient temperature of 40°C (104°F)



Note: Neutral output wires: rate for 173% of output phase current if feeding all Switch Mode Power Supply loads without power factor correction.



Note: Ground wires: sized in accordance with NEC Article 250-122 and Table 250-122.



Note: Maximum cable sizes: 250 kcmil.

Input	2/0 AWG 90°C (194°F) rated copper wire.
Output	1/0 AWG 90°C (194°F) rated copper wire

² Output: 150 Amp 3-pole AC circuit breaker with 30 kAIC.

³ The following ranges can be selected: 40-60 Hz, 47-53 Hz, 49.9-50.1 Hz, 50-70 Hz, 57-63 Hz, and 59.9–60.1 Hz

Recommended Cable Logs and Crimping Tool

Recommended cable lugs and crimping tools. Manufacturer: Framatome Connectors International (FCI).

Cable Size (AWG)	Terminal bolt diameter: 8 mm				
	Cable Lug Type	Crimping Tool	Die		
8	YA8CL2TC38	MD7-34R	W8CVT		
6	YA6CL2TC38	MD7-34R	W5CVT		
4	YA4CL2TC38	MD7-34R	W4CVT		
3	YA3CL2TC38	Y35	U3CRT		
2	YA2CL2TC38	MD7-34R	W2CVT		
1	YA1CL2TC38	MD7-34R	W1CVT		
1/0	YA25CL2TC38	MD7-34R	W25VT		
2/0	YA26CL2TC38	MD7-34R	W26VT		
3/0	YA27CL2TC38	MD7-34R	W27VT		
4/0	YA28CL2TC38	MD7-34R	W28VT		

Overcurrent Protective Devices in Single Systems

	Symmetra PX 40 kW
Utility/mains input	175 Amp 3-Pole AC circuit breaker with 30 kAIC ¹
Output	150 Amp 3-pole AC circuit breaker with 30 kAIC

¹ If your installation does not include an Isolation Transformer and a Maintenance Bypass Panel (optional), use a 175 Amp class "J" current limiting fuse on each input phase.

Physical

Weights and dimensions

UPS	Weight kg (lbs)	Height mm (in)	Width mm (in)	Depth mm (in)
Symmetra PX 10kW Scalable to 40kW N+1, 208V	406.18 (895)	2070 (81.5)	600 (23.62)	902 (35.50)
Symmetra PX 20kW Scalable to 40kW N+1, 208V	529.55 (1165)	2070 (81.5)	600 (23.62)	902 (35.50)
Symmetra PX 30kW Scalable to 40kW N+1, 208V	652.27 (1435)	2070 (81.5)	600 (23.62)	902 (35.50)
Symmetra PX 40kW Scalable to 40kW N+1, 208V	775 (1705)	2070 (81.5)	600 (23.62)	902 (35.50)

Shipping Weights and dimensions

UPS	Weight kg (lbs)	Height mm (in)	Width mm (in)	Depth mm (in)
Symmetra PX 10kW Scalable to 40kW N+1, 208V	453.18 (997)	2311 (91)	749 (29.5)	1054 (41.5)
Symmetra PX 20kW Scalable to 40kW N+1, 208V	586.82 (1291)	2311 (91)	749 (29.5)	1054 (41.5)
Symmetra PX 30kW Scalable to 40kW N+1, 208V	720.45 (1585)	2311 (91)	749 (29.5)	1054 (41.5)
Symmetra PX 40kW Scalable to 40kW N+1, 208V	854.1 (1879)	2311 (91)	749 (29.5)	1054 (41.5)

Environmental

Operating temperature	0 - 40 °C (32 - 104 °F)
Storage temperature	-15 - 40 °C (5 - 104 °F)
Operating relative humidity	0 - 95%
Storage relative humidity	0 - 95%
Operating elevation	0-3000 meters (0-10000 feet)
Storage elevation	0-15000 meters (0-50000 feet)
Audible noise – 1 meter from surface of unit	64 dBA
Protection Class	NEMA 1
Colour	Black

Heat Dissipation

	Symmetra PX 10kW	Symmetra PX 20kW	Symmetra PX 30kW	Symmetra PX 40kW
	Scalable to 40kW	Scalable to 40kW	Scalable to 40kW	Scalable to 40kW
Heat dissipation kW (BTU/hr)	3381	5942	8913	11611

Drawings

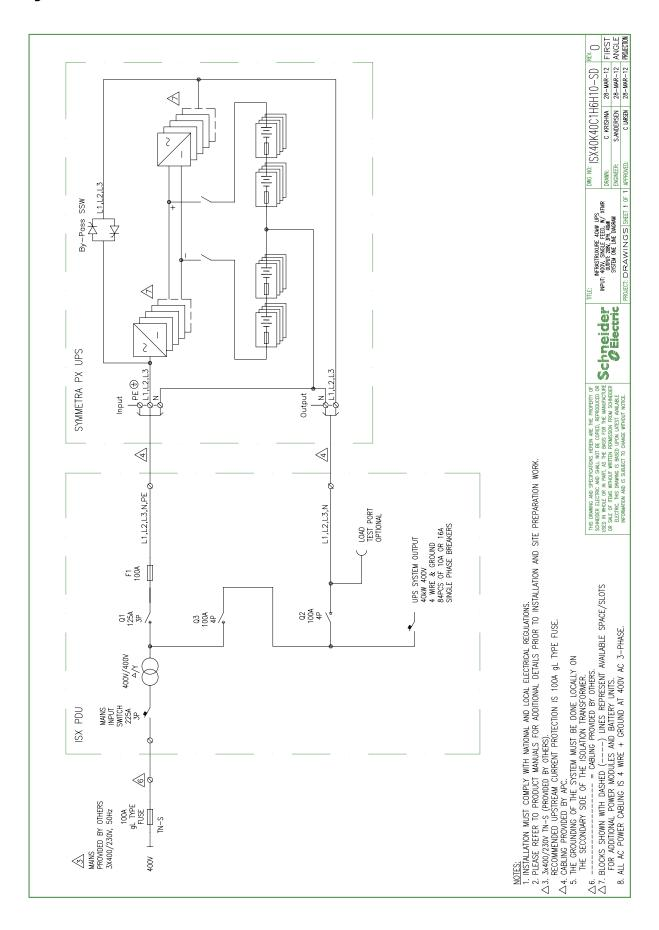


Note: A comprehensive set of drawings is available on the engineering website at www.engineer.apc.com.



Note: These drawings are for reference ONLY — subject to change without notice.

Symmetra PX 40 kW UPS with ISX PDU



Options

Hardware Options

Battery Systems

- Battery Module for Symmetra PX, Smart-UPS VT or Galaxy 3500 (SYBT4)
- Symmetra PX 40 kW Extended Run Battery Frame (SYCFXR8)
- Symmetra PX 40 KW Extended Run Battery Frame with 8 Battery Modules & Startup (SYCFXR8–8)
- Symmetra PX40 KW Extended Run Battery Frame with Startup (SYCFXR8S)

Symmetra Accessories

• Emergency Power Off (EPO) (EPW9)

UPS Network Management Cards

- UPS Network Management Card 2 (AP9630)
- UPS Network Management Card 2 with Environmental Monitoring (AP9631)

Symmetra Power Module

• Symmetra PX 10kW Power Module, 208V (SYMP10KF)

Configurable Power Distribution

- InfraStruxure PDU 208 V:208 V W/ MBP (PD40F6FK1-M)
- InfraStruxure PDU 40 kW 208V:208V Transformerless W/ MBP (PDRPPNX10-M)
- InfraStruxure PDU 40 kW 480V:208V W/ MBP (PD40G6FK1-M)
- InfraStruxure PDU 40 kW 600V:208V W/ MBP (PD40L6FK1-M)

Maintenance Bypass Panel

APC 40 KW 208 V 1 MOD. 1 Maintenance Bypass Panel (SBP40KFC1M1)

Configuration Options

- Internal N+0 or N+1 redundancy
- Top or bottom feed
- Extended battery runtime
- Line-up/remote extended battery runtime enclosures
- StruxureWare Central compatible
- Secondary Network Management Card
- SmartSlot device management cards
- 40 kW InfraStruxure PDU with Maintenance Bypass Panel and optional isolation transformer
- Battery Breaker Box
- Service Bypass Panel

APC by Schneider Electric Limited Factory Warranty

Three Phase Power Products or Cooling Solutions One-Year Factory Warranty

The limited warranty provided by APC by Schneider Electric (APC®) in this Statement of Limited Factory Warranty applies only to products you purchase for your commercial or industrial use in the ordinary course of your business.

Terms of Warranty

American Power Conversion warrants that the product shall be free from defects in materials and workmanship for a period of one year from the date of product start-up when start-up is performed by APC authorized service personnel and occurs within six months of The APC shipment date. This warranty covers repairing or replacing any defective parts including on-site labor and travel. In the event that the product fails to meet the foregoing warranty criteria, the warranty covers repairing or replacing defective parts at the sole discretion of APC for a period of one year from the shipment date. For APC cooling solutions, this warranty does not cover circuit breaker resetting, loss of refrigerant, consumables, or preventive maintenance items. Repair or replacement of a defective product or part thereof does not extend the original warranty period. Any parts furnished under this warranty may be new or factory-remanufactured.

Non-transferable Warranty

This warranty is extended to the first person, firm, association or corporation (herein referred to by "You" or "Your") for whom the APC product specified herein has been purchased. This warranty is not transferable or assignable without the prior written permission of APC.

Assignment of Warranties

APC will assign you any warranties which are made by manufacturers and suppliers of components of the APC product and which are assignable. Any such warranties are assigned "AS IS" and APC makes no representation as to the effectiveness or extent of such warranties, assumes no responsibility for any matters which may be warranted by such manufacturers or suppliers and extends no coverage under this Warranty to such components.

Drawings, Descriptions

APC warrants for the warranty period and on the terms of the warranty set forth herein that the APC product will substantially conform to the descriptions contained in the APC Official Published Specifications or any of the drawings certified and agreed to by contract with APC if applicable thereto ("Specifications"). It is understood that the Specifications are not warranties of performance and not warranties of fitness for a particular purpose.

Exclusions

APC shall not be liable under the warranty if its testing and examination disclose that the alleged defect in the product does not exist or was caused by end user or any third person misuse, negligence, improper

installation or testing. Further APC shall not be liable under the warranty for unauthorized attempts to repair or modify wrong or inadequate electrical voltage or connection, inappropriate on-site operation conditions, corrosive atmosphere, repair, installation, start-up by non-APC designated personnel, a change in location or operating use, exposure to the elements, Acts of God, fire, theft, or installation contrary to APC recommendations or specifications or in any event if the APC serial number has been altered, defaced, or removed, or any other cause beyond the range of the intended use.

THERE ARE NO WARRANTIES, EXPRESS OR IMPLIED, BY OPERATION OF LAW OR OTHERWISE, OF PRODUCTS SOLD, SERVICED OR FURNISHED UNDER THIS AGREEMENT OR IN CONNECTION HEREWITH. APC DISCLAIMS ALL IMPLIED WARRANTIES OF MERCHANTABILITY, SATISFACTION AND FITNESS FOR A PARTICULAR PURPOSE. APC EXPRESS WARRANTIES WILL NOT BE ENLARGED, DIMINISHED, OR AFFECTED BY AND NO OBLIGATION OR LIABILITY WILL ARISE OUT OF, APC RENDERING OF TECHNICAL OR OTHER ADVICE OR SERVICE IN CONNECTION WITH THE PRODUCTS. THE FOREGOING WARRANTIES AND REMEDIES ARE EXCLUSIVE AND IN LIEU OF ALL OTHER WARRANTIES AND REMEDIES. THE WARRANTIES SET FORTH ABOVE CONSTITUTE APC SOLE LIABILITY AND PURCHASER'S EXCLUSIVE REMEDY FOR ANY BREACH OF SUCH WARRANTIES. APC WARRANTIES RUN ONLY TO PURCHASER AND ARE NOT EXTENDED TO ANY THIRD PARTIES.

IN NO EVENT SHALL APC, ITS OFFICERS, DIRECTORS, AFFILIATES OR EMPLOYEES BE LIABLE FOR ANY FORM OF INDIRECT, SPECIAL, CONSEQUENTIAL OR PUNITIVE DAMAGES, ARISING OUT OF THE USE, SERVICE OR INSTALLATION, OF THE PRODUCTS, WHETHER SUCH DAMAGES ARISE IN CONTRACT OR TORT, IRRESPECTIVE OF FAULT, NEGLIGENCE OR STRICT LIABILITY OR WHETHER APC HAS BEEN ADVISED IN ADVANCE OF THE POSSIBILITY OF SUCH DAMAGES, SPECIFICALLY, APC IS NOT LIABLE FOR ANY COSTS, SUCH AS LOST PROFITS OR REVENUE, LOSS OF EQUIPMENT, LOSS OF USE OF EQUIPMENT, LOSS OF SOFTWARE, LOSS OF DATA, COSTS OF SUBSTITUANTS, CLAIMS BY THIRD PARTIES, OR OTHERWISE.

NO SALESMAN, EMPLOYEE OR AGENT OF APC IS AUTHORIZED TO ADD TO OR VARY THE TERMS OF THIS WARRANTY. WARRANTY TERMS MAY BE MODIFIED, IF AT ALL, ONLY IN WRITING SIGNED BY AN APC OFFICER AND LEGAL DEPARTMENT.

Warranty Claims

Customers with warranty claims issues may access the APC worldwide customer support network through the APC web site: "http://www.apc.com/support/contact/". Select your country from the country selection pull-down menu. Open the Support tab at the top of the web page to obtain contact information for customer support in your region.

Worldwide Customer Support



© APC by Schneider Electric. APC and the APC logo are owned by Schneider Electric Industries S.A.S., American Power Conversion Corporation, or their affiliated companies. All other trademarks are property of their respective owners.

990-4641-001 03/2012